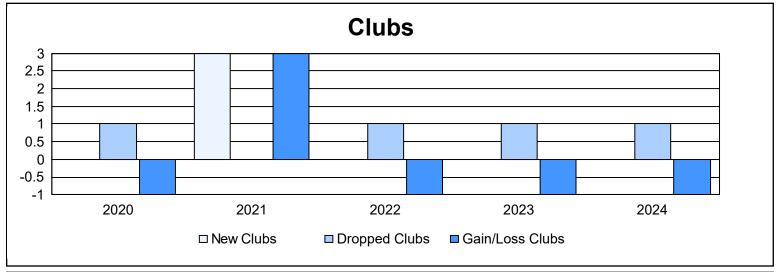
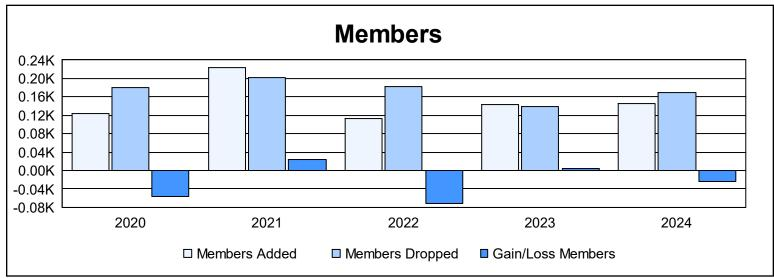
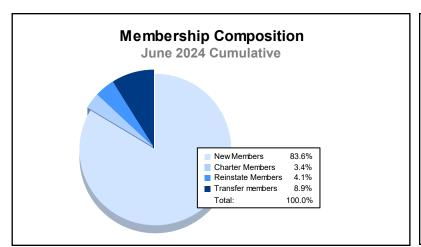
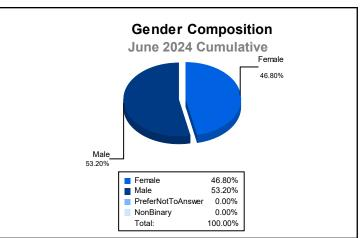
District 201N3 As of June 2024 Cumulative

Year	New Clubs	Dropped Clubs	Gain/ Loss Clubs	New Members	Charter Members	Reinstate Members	Transfer Members	Total Member Added	Total Members Dropped	Gain/ Loss Members
2019-2020	0	1	-1	97	0	6	20	123	180	-57
2020-2021	3	0	3	129	71	10	14	224	201	23
2021-2022	0	1	-1	88	4	7	13	112	183	-71
2022-2023	0	1	-1	125	0	5	13	143	138	5
2023-2024	0	1	-1	122	5	6	13	146	169	-23
Average	1	1	0	112	16	7	15	150	174	-25









MBR0065 Page 2 of 2 9/11/2024 1:36:27PM